

952-448-7377 • FAX: 952-448-2613 Fire Retardant "HOT LINE" 1-800-913-9385

e-mail: info@fireretardants.com Visit Our Web Site at www.fireretardantsinc.com

ASTM E84-03

SURFACE BURNING CHARACTERISTICS

BURN BARRIER™ FPR

Report No. 16832 - 116097

October 16, 2003

Prepared For:

Fire Retardants Inc, Inc 23 Columbia Court North, Suite 201 Chaska, MN 55318, U.S.A.



Omega Point Laboratories, Inc. 16015 Shady Falls Road Elmendorf, Texas 78112-9784 (210) 635-8100 www.opi.com



SPECIALISTS IN FIRE RETARDANT PAINT, VARNISH, COATINGS, SOLUTIONS, AND FIRE STOP PRODUCTS FOR FABRIC, PAPER, WOOD, METAL, AND MANY OTHER SURFACES.

ABSTRACT

Test Material: BURN BARRIER™ FPR

Test Standard: ASTM E84-03 Standard Test Method for SURFACE BURNING

CHARACTERISTICS OF BUILDING MATERIALS (ANSI 2.5,

NFPA 255, UBC 8.1, UL 723)

Test Date: October 16, 2003

Test Sponsor Fire Retardants Inc.

Test Results: FLAME SPREAD INDEX = = 25

SMOKE DEVELOPED INDEX = 85

The description of the test procedure and specimen evaluated, as well as the observations and results obtained, contained herein are true and accurate within the limits of sound engineering practice. These results are valid only for the specimen(s) tested and may not represent the performance of other specimens from the same or other production lots.

Omega Point Laboratories, Inc. authorizes the client named herein to reproduce this report only if reproduced in its entirety.

The test specimen identification Is as provided by the client and Omega Point Laboratories accepts no responsibility for any inaccuracies therein.

Guy A. Haby

Manager, Tunnel & Furniture Testing Services

Date: October 16. 2003

William E. Fitch, P.E. No. 55296

Executive Vice President Date: October 16. 2003



Omega Point Laboratories, Inc. 16015 Shady Falls Road Elmendorf, Texas 78112-9784 (210) 635-8100 www.opi.com



I. INTRODUCTION

This report describes the results of the ASTM E84 Standard Test Method for SURFACE BURNING CHARACTERISTICS OF BUILDING MATERIALS (1), a method for determining the comparative surface burning behavior of building materials. This test is applicable to exposed surfaces, such as ceilings or walls, provided that the material or assembly of materials, by its own structural quality or the manner in which it is tested and intended for use, is capable of supporting Itself In position or being supported during the test period.

The purpose of the method is to determine the relative burning behavior of the material by observing the flame spread along the specimen. Flame spread and smoke density developed are reported, however, there is not necessarily a relationship between these two measurements.

"The use of supporting materials on the underside of the test specimen may lower the flame spread index from that which might be obtained if the specimen could be tested without such support... This method may not be appropriate for obtaining comparative surface burning behavior of some cellular plastic materials... Testing of materials that melt, drip, or delaminate to such a degree that the continuity of the flame front is destroyed, results in low flame spread indices that do not relate directly to indices obtained by testing materials that remain in place."

ANSI 2.5 NFPA 255 UBC 8-1 (42.1) UL 723

This standard should be used to measure and describe the properties of materials, products, or assemblies In response to heat and flame under controlled laboratory conditions and should not be used to describe or appraise the lire hazard or fire risk of materials, products, or assemblies under actual fire conditions. However, results of this test may be used as elements of a fire risk assessment which takes into account all of the factors which are pertinent to an assessment of the fire hazard of a particular end use.

(1 American Society for Testing and Materials (ASTM), Committee E-5 on Fire Standards



II. PURPOSE

The ASTM E84 (25 foot tunnel) test method is intended to compare the surface flame spread and smoke developed measurements to those obtained from tests of mineral fiber cement board and select grade red oak flooring. The test specimen surface (18 inches wide and 24 feet long) is exposed to a flaming fire exposure during the 10 minute test duration, while flame spread over its surface and density of the resulting smoke are measured and recorded. Test results are presented as the computed comparisons to the standard calibration materials.

The furnace is considered under calibration when a 10 minute test of red oak decking will pass flame out the end of the tunnel in five minutes, 30 seconds, plus or minus 15 seconds. Mineral fiber cement board forms the zero point for both flame spread and smoke developed indexes, while the red oak flooring smoke developed index is set as 100.

III. DESCRIPTION OF TEST SPECIMENS

Specimen Identification: BURN BARRIER™ FPC

Date Received: 10/10/03

Date Prepared: March 23, 2001

Conditioning (73°F & 50% R.H.): 937 days

Specimen Width (in): 22.5 Specimen Length (ft): 24

Specimen Thickness: nominal 1-in.

Material Weight: N/A oz./sq. yd.

Total Specimen Weight: 90.90-lbs.

Adhesive or coating application rate: N/A

Mounting Method:

The specimen was self-supporting and was placed directly on the inner ledges of the tunnel.

Specimen Description:

The specimen was described by the client as "BURN BARRIER" FPR clear penetrating wood treatment". The specimen consisted of a clear FR coating applied to (3) 22.5-in.wide x 8-ft. long x nominal 1-in, thick Douglas Fir decks. The decks were constructed from (18) nominal 1-in. x 4-in. x 8-ft. pieces of Douglas Fir lumber. The clear FR coating was sprayed onto the decks at 125 sq.ft./gal. by OPL personnel. The coating was applied in two separate coats and allowed to cure for 24 hours prior to testing.



IV. TEST RESULTS

The test results, computed on the basis of observed flame front advance and electronic smoke density measurements are presented in the following table. In recognition of possible variations and limitations of the test method, the results are computed to the nearest number divisible by five, as outlined in the test method.

While no longer a part of this standard test method, the Fuel Contributed Value has been computed, and may be found on the computer printout sheet in the Appendix.

Test Specimen	Flame Spread Index	Smoke Developed Index
Mineral Fiber Cement Board	0	0
Red Oak Flooring	n/a	100
BURN BARRIER™ FPR		85

The data sheets are included in the Appendix. These sheets are actual print-outs of the computerized data system which monitors the ASTM E84 apparatus, and contain all calibration and specimen data needed to calculate the test results.

V. OBSERVATIONS

During the test the specimen was observed to behave in the following manner: Steady ignition began at 0:42 (min:sec). The test continued for the 10:00 duration. Upon completion of the test, the methane test burners were turned off and an afterflame continued to burn for 0:60+ (the specimen appeared to be self-extinguishing).

After the test, the specimen was observed to be damaged in the following manner: The specimen was charred from 0-ft. - 11-ft. The specimen had a light black discoloration from 11-ft. - 24-ft.



APPENDIX

DATA SHEETS



ASTM E84 DATA SHEETS

Client: FIRE RETARDANTS. INC.

Date: 10/16/03 Time: 10:28 AM

Test Number: 2

Project Number: 16832-116097

Operator CH/EH

Specimen ID: **BURN BARRIER™ FPR**, CLEAR PENETRATING WOOD TREATMENT.

TEST RESULTS

FLAMESPREAD INDEX: 25
SMOKE DEVELOPED INDEX: 85

SPECIMEN DATA...

Time to Ignition (sec): 42
Time to Max FS (sec): 539
Maximum FS (feet): 6.5

Time to 980 °F (sec): Never Reached

Max Temperature (°F): 687
Time to Max Temperature (sec): 587
Total Fuel Burned (cubic feet): 41.34

FS* Time Area (ft*min): 49.4 Smoke Area (%A*min): 86.2 Fuel Area (°F*min): 5903.2 Fuel Contributed Value: 22 Unrounded FSI: 25.4

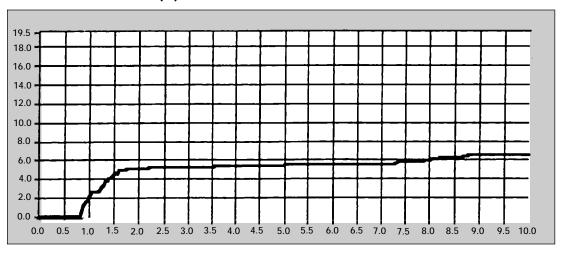
CALIBRATION DATA...

Time to Ignition of Last Red Oak (sec): 50 Red Oak Smoke Area (%A*min): 103.57

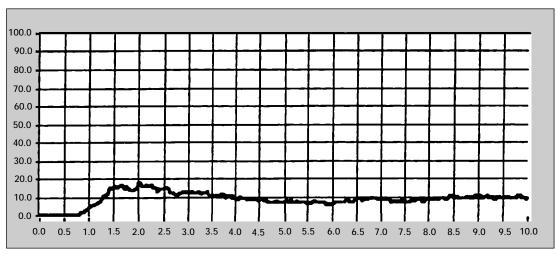
Red Oak Fuel Area (°F*min): 8106 Glass Fiber Board Fuel Area(°F*min): 5282



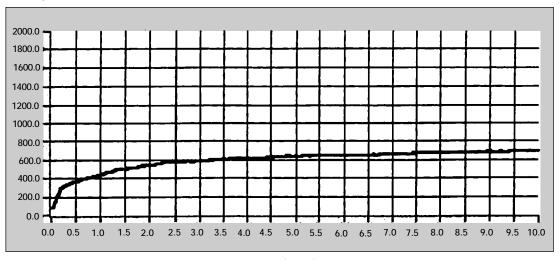
FLAME SPREAD (ft)



Smoke (%A)



Temperature (°F)



Time (min)

